
Zoho Projects for Tier Evaluation for Partners







Document Objective

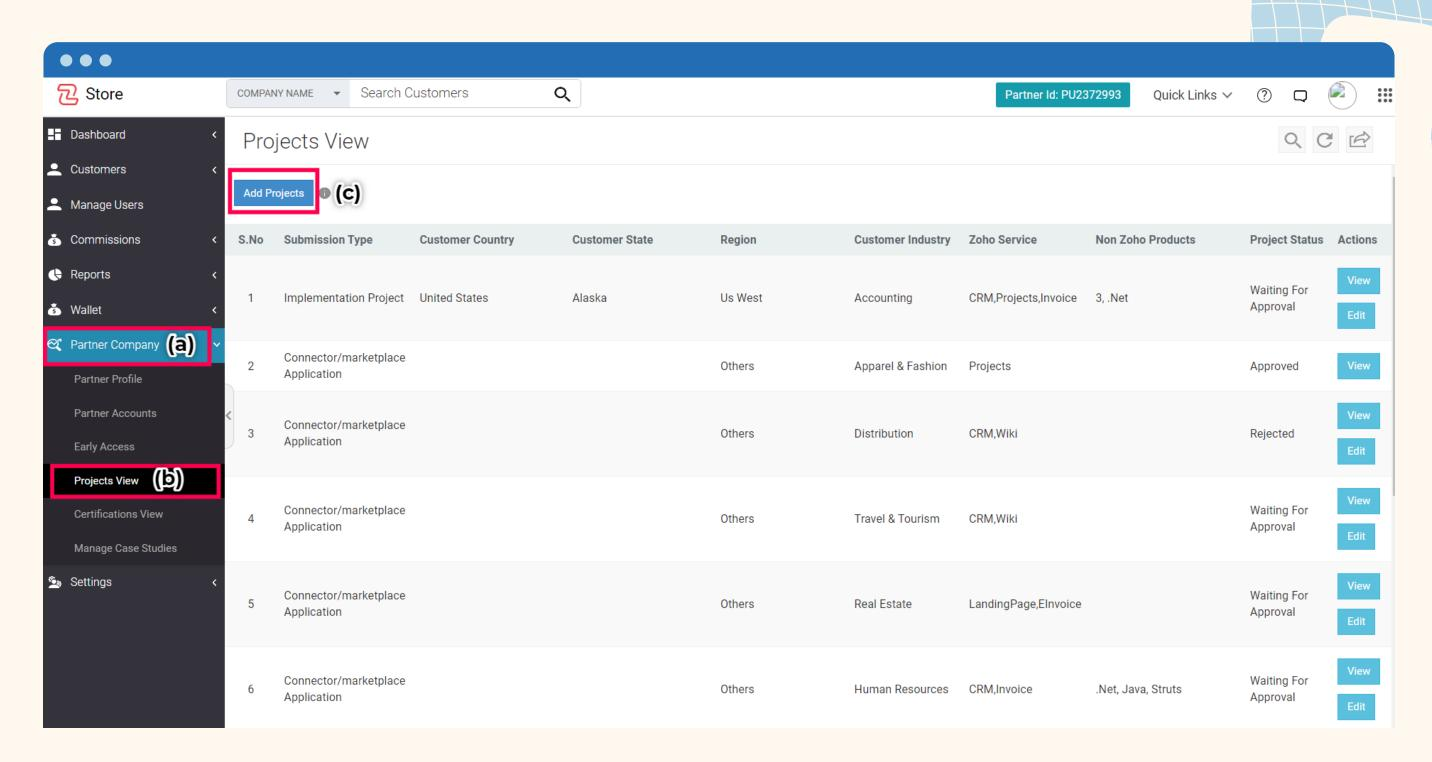
The objective is to help partners use and navigate the projects view section effectively in the partner store, which is considered a crucial factor in the Tier evaluation process.

Note:

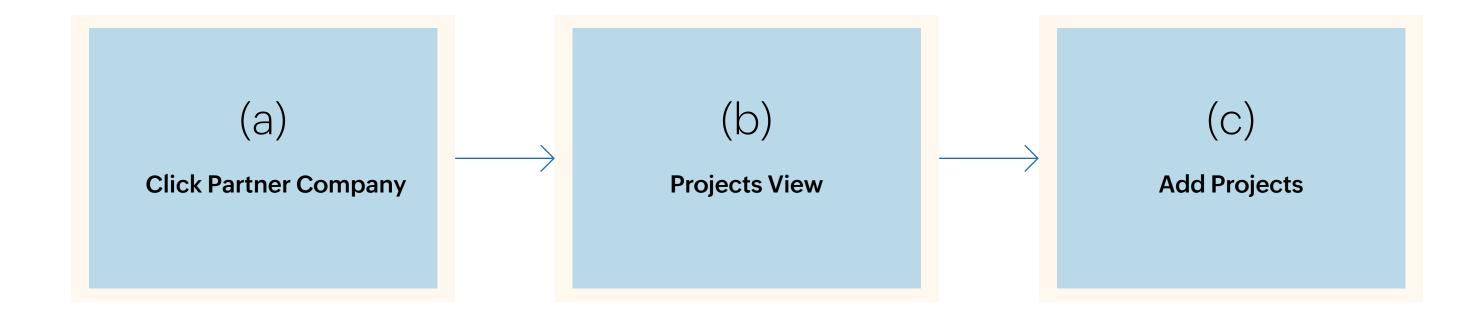
Every new project and successful marketplace integration updated on the Partner profile section in-store adds to 10 points. Within this parameter, a Partner can earn a maximum of 50 points.

Step 1

Login to https://store.zoho.com



Step 2



A new window named "Project details" opens, which contains the field mentioned in the below screenshot for three different submission types.

The "Types of Submission" contains 3 Values

- 1. Implementation Project
- 2. Solution
- 3. Connector/Marketplace Application

1. Implementation Project

As partners when you have successfully completed implementation projects for (SMB/MM/ENT) customers, you can submit the requisites along with the scope document in the form mentioned in the <u>projects view</u> section. These implementation projects are alternatively referred to as enterprise deals or large deals.

Key factors to note:


Projects handled	Deal Value (license deal)	Users	Duration	Integrations
CRM / Zoho One / Creator	Greater or equal to \$5000	NA	More than 2 months	Third party integrations more than or equal to two. (>=2integrations)
Finance suite	Greater or equal to \$1000	NA	NA	NA
Workplace	NA	Minimum 100	NA	NA

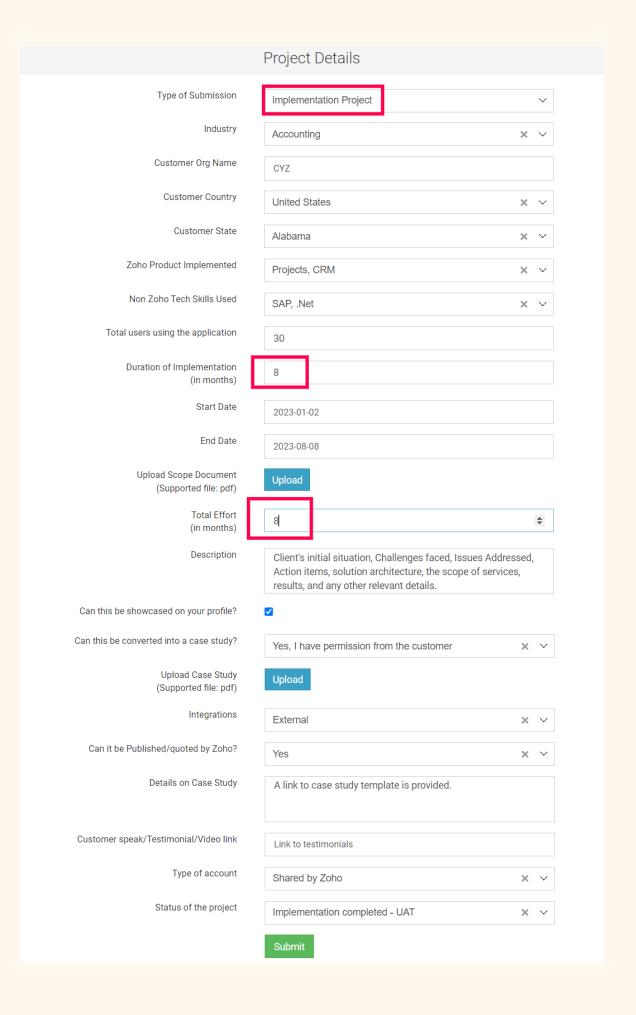
Customer segment - (SMB/MM/ENT)

Once you choose the type of submission (Implementation/Solution/Connector/Marketplace Application) please ensure you fill the rest of the fields without fail and submit.

The partner operations team will evaluate the submission and will action on them. You can find the project submission status as Waiting for approval | Approved | Rejected.

The below table provides you the fields specific to an Implementation project.





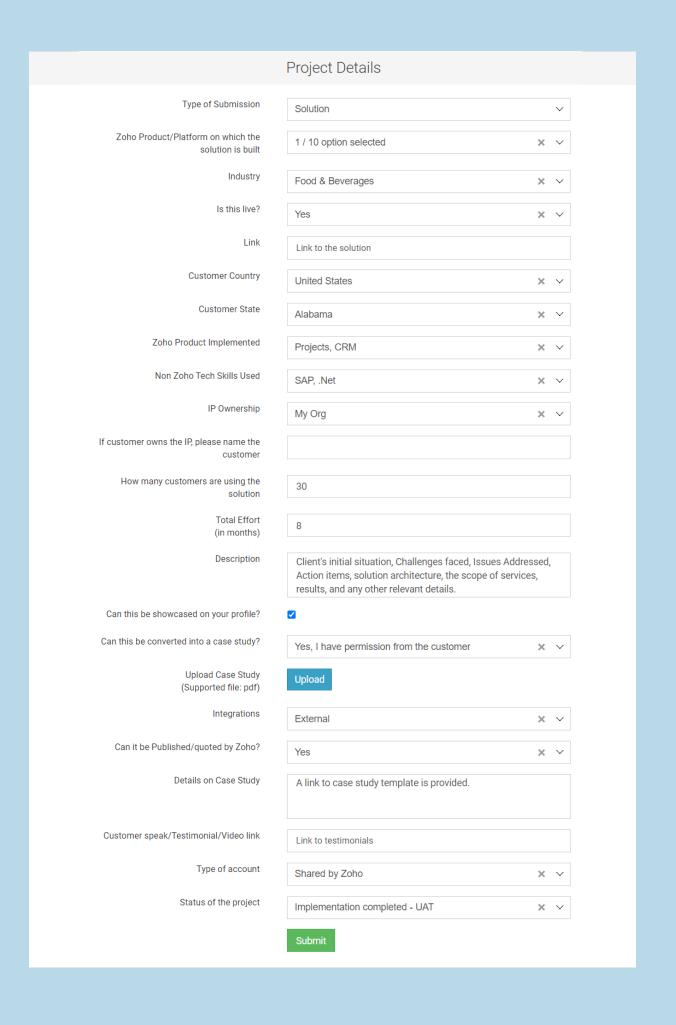
Type of Submission	Implementation Project	1 / 3
Industry	Industry type which the customer belongs	
Customer Org Name	Customer's name for whom the implementation has been completed	
Customer Country	Country to which customer belongs	
Customer State	State to which customer belongs	
Zoho Product Implemented	Use the tick box to choose the product implemented for the customer. (Note: You can choose more than one option)	
Non Zoho Tech Skills Used	Use the tick box to choose non zoho tech skills used to do the implementation. (Note: You can choose more than one option)	
Total users using the application	Mention the number of users registered by the customer. (Note: For Workplace the minimum number of users must be 100)	
Duration of Implementation (in months)	Time taken to complete the implementation. (Note:For CRM / Zoho One / Creator its more than two months)	
Start Date	Date on which the project implementation started	

Type of Submission	Implementation Project	2 / 3
End Date	Date on which the project implementation was completed	
Upload Scope Document (Supported file: pdf)	Upload the scope document for the implementation project (Link to the sample scope document)	
Total Effort (in months)	Total efforts in months from Initiation to Planning to Execution	
Description	Add all the relevant details required about the project implementation	
Can this be showcased on your profile?	By choosing this option, the project implementation process including the scope document will be available to prospects who are looking to implement similar projects.	
Can this be converted into a case study?	By choosing this option, you let the partner team know about the feasibility of creating a case study which again can be showcased to other prospects looking for a similar implementation.	
Upload Case Study	Find the link to the case study template	
Integrations	External or Internal?	

Type of Submission	Implementation Project	3 / 3
Can it be Published/quoted by Zoho?	Permission to publish and quote the case study	
Details on case study	Date on which the project implementation was completed	
Customer speak/Testimonial/Video link	Link to Testimonials if any	
Type of Account	Mention whether the customer was referred by Zoho or acquired by you	
Status of the project	Mention the status of the project from the options provided	

2. Solution Project

This is about creating a solution tailored to a particular need related to a feature within the Zoho Service. For instance, this could involve crafting a solution exclusively using the workflow and custom function features of Zoho CRM, without incorporating any other implementations.



Type of Submission	Solution Project	1 / 3
Zoho Product/Platform on which the solution is built	Use the tick box to choose the product on which the solution is built. (Note: You can choose more than one option)	
Industry	Industry type which the customer belongs	
Is this live?	Yes	
Link	If the solution is live, then provide the link to it.	
Customer Country	Country to which customer belongs	
Customer State	State to which customer belongs	
Zoho Product Implemented	Use the tick box to choose the product implemented for the customer. (Note: You can choose more than one option)	
Non Zoho Tech Skills Used	Use the tick box to choose non zoho tech skills used to do the implementation. (Note: You can choose more than one option)	
IP Ownership	My Org	

Type of Submission	Solution Project 2 / 3
If customer owns the IP, please name the customer.	Self Explanatory
How many customers are using the solution?	Mention the number of customers for which the solution was provided
Total Effort (in months)	Total efforts in months from Initiation to Planning to Execution
Description	Add all the relevant details required about the project implementation
Duration of Implementation (in months)	Time taken to complete the implementation
Description	Add all the relevant details required about the project implementation
Can this be showcased on your profile?	By choosing this option, the project implementation process including the scope document will be available to prospects who are looking to implement similar projects.
Can this be converted into a case study?	By choosing this option, you let the partner team know about the feasibility of creating a case study which again can be showcased to other prospects looking for a similar implementation.
Upload case study	Upload the case study - Link to the case study format

Type of Submission	Solution Project	3 / 3
Integrations	External or Internal?	
Can it be Published/quoted by Zoho?	Permission to publish and quote the case study	
Details on case study	Find the link to the case study template	
Customer speak/Testimonial/Video link	Link to Testimonials if any	
Type of Account	Mention whether the customer was referred by Zoho or acquired by you	
Status of the project	Mention the status of the project from the options provided	

3. Connector/Marketplace Application

3. A. Connector

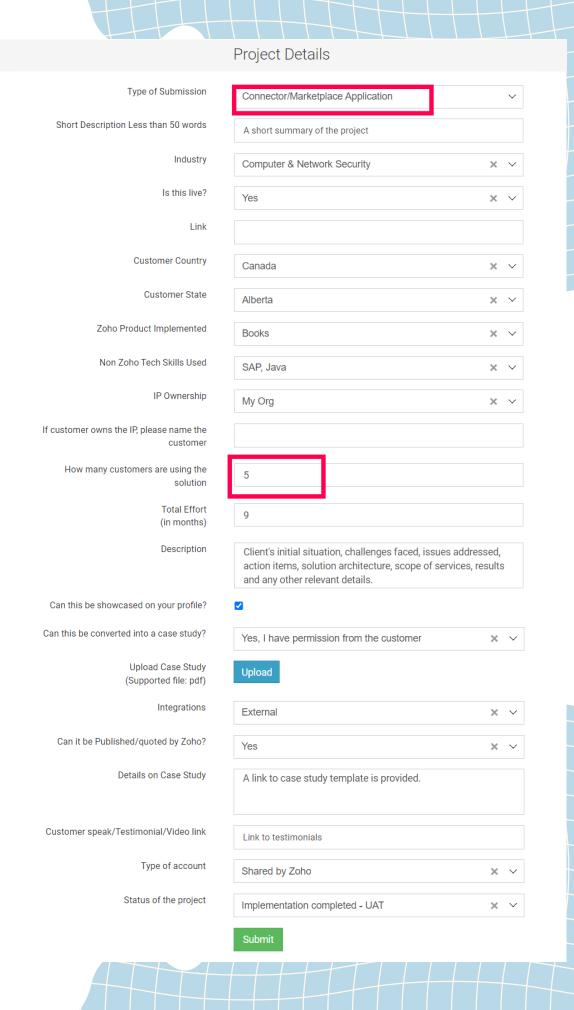
Select this option when you have developed a solution that bridges a 3rd Party Application with a Zoho Service. This could involve things like Plugins or Connections utilizing the API, or other 3rd Party Connectors such as Zapier or Zoho Flow.

3. B. Marketplace Application

If you're a Developer or a Platform Partner looking to craft extensions and sell them through our Zoho Marketplace, you can opt for the Marketplace Application. Within the Marketplace, you have the ability to release extensions for Zoho products, personalized Creator applications, and specialized CRMs.

Note:

The marketplace or connector application developed must be used at least by three customers.



Type of Submission	Connector/ Marketplace application	1 / 3
Short Description less than 50 words	A short summary about the project	
Industry	Industry type which the customer belongs	
Is this live?	Yes	
Link	If the solution is live, then provide the link to it.	
Customer Country	Country to which customer belongs	
Customer State	State to which customer belongs	
Zoho Product Implemented	Use the tick box to choose the product implemented for the customer. (Note: You can choose more than one option)	
Non Zoho Tech Skills Used	Use the tick box to choose non zoho tech skills used to do the implementation. (Note: You can choose more than one option)	
IP Ownership	My Org	

Type of Submission	Connector/ Marketplace application 2 / 3
If customer owns the IP, please name the customer.	Self Explanatory
How many customers are using the solution?	Mention the number of customers for which the solution was provided. (Note: The marketplace or connector application developed must be used at least by three customers.)
Total Effort (in months)	Total efforts in months from Initiation to Planning to Execution
Description	Add all the relevant details required about the project implementation
Duration of Implementation (in months)	Time taken to complete the implementation
Description	Add all the relevant details required about the project implementation
Can this be showcased on your profile?	By choosing this option, the project implementation process including the scope document will be available to prospects who are looking to implement similar projects.
Can this be converted into a case study?	By choosing this option, you let the partner team know about the feasibility of creating a case study which again can be showcased to other prospects looking for a similar implementation.
Upload case study	Upload the case study - Link to the case study format

Type of Submission	Connector/ Marketplace application	3 / 3
Integrations	External or Internal?	
Can it be Published/quoted by Zoho?	Permission to publish and quote the case study	
Details on case study	Find the link to the case study template	
Customer speak/Testimonial/Video link	Link to Testimonials if any	
Type of Account	Mention whether the customer was referred by Zoho or acquired by you	
Status of the project	Mention the status of the project from the options provided	



www.zoho.com/partners

